

Grado 2 Matemáticas

Paquete de actividades para el hogar del maestro

Este Paquete de actividades para el hogar incluye un conjunto de 22 problemas prácticos que están alineados con importantes conceptos de matemáticas en los que los estudiantes ya han trabajado durante este año.

Debido a que el grado de avance varía de un salón a otro, siéntase con la libertad de seleccionar las páginas que se alineen con los temas que sus estudiantes ya han cubierto.

El Paquete de actividades para el hogar incluye instrucciones para los padres que se pueden imprimir y enviar a casa.

Este es un Paquete de actividades para el hogar. La Guía del maestro incluye los mismos conjuntos de práctica que la versión del estudiante, con respuestas como referencia.

iMire los conceptos de Matemáticas del Grado 2 que cubre este paquete!



Grado 2 Conceptos de matemáticas cubiertos en este paquete

Concept <i>Concepto</i>	Practice <i>Práctica</i>	Fluency and Skills Practice Fluidez y práctica de destrezas	Page Págino
Understanding Addition and Subtraction Strategies	1	Adding by Counting On and Making a Ten (Contar hacia delante y formar una decena para sumar)	3
	2	Using Doubles and Doubles Plus 1 (Usar dobles y dobles más 1)	4
Comprender estrategias de suma y resta	3	Counting On and Making a Ten to Subtract (Contar hacia delante y formar una decena para restar)	5
Understanding Addition and Subtraction Word Problems Comprender problemas verbales de suma y resta	4	Solving Take-Apart Word Problems (Resolver problemas verbales para separar)	6
	5	Solving Comparison Word Problems (Resolver problemas verbales de comparación)	8
	6	Ways to Solve Two-Step Problems (Cómo resolver problemas de dos pasos)	9
	7	Ways to Model Word Problems (Cómo representar problemas verbales)	10
Understanding Addition and Subtraction of Multi- Digit Numbers Comprender suma y resta de números de varios dígitos	8	Different Ways to Show Addition (Diferentes maneras de mostrar la suma)	11
	9	Subtracting by Adding Up (Sumar para restar)	12
	10	Subtracting by Regrouping (Reagrupar para restar)	14
	11	Strategies to Find a Missing Addend (Estrategias para hallar un sumando que falta)	15
Understanding Place Value Concepts and Regrouping Comprender el valor posicional y la reagrupación	12	Finding the Value of Three-Digit Numbers (Hallar el valor de números de tres dígitos)	17
	13	Writing Three-Digit Numbers (Escribir números de tres dígitos)	18
	14	Ways to Compare Three-Digit Numbers (Cómo comparar números de tres dígitos)	20
	15	Adding and Regrouping Ones (Sumar y reagrupar unidades)	21
	16	Adding and Regrouping Tens (Sumar y reagrupar decenas)	22
	17	Regrouping Tens to Ones (Reagrupar decenas a unidades)	23
	18	Regrouping Hundreds to Tens (Reagrupar centenas a decenas)	24
	19	Adding Four Two-Digit Numbers (Sumar cuatro números de dos dígitos)	25
Understanding Length Comprender la longitud	20	Measuring in Inches and Centimeters (Medir en pulgadas y centrímetros)	26
	21	Measuring in Inches and Feet (Medir en pulgadas y pies)	28
	22	Measuring in Centimeters and Meters (Medir en centímetros y metros)	30



Add.

10
$$5 + 8 = _{\underline{}}$$

11
$$9+2=$$
 11

16
$$6 + 7 = _{\underline{}}$$

17 Which strategy did you use to solve problem 11? Explain.

Answers will vary. Possible answer: I made a 10 with 9 + 1 and then added 1 more to get 11.

Add.

$$6+6=$$
 12

$$7 9 + 9 = 18$$

10
$$6+5=$$
 11

13 Which strategy did you use to solve problem 12? Explain why.

Answers will vary. Possible answer: I used the near doubles strategy. I used the double 8+8=16 and found 1 less to get 7+8=15.

Complete each set of equations.

1
$$12 - 3 = 9$$

$$3 + \boxed{9} = 12$$

2
$$14 - 5 = 9$$

$$5 + \boxed{9} = 14$$

$$3 11 - 3 = 8$$

$$3 + \boxed{8} = 11$$

4
$$15 - 7 = 8$$

$$7 + 8 = 15$$

5
$$12 - 2 = 10$$

$$12 - 4 = \boxed{8}$$

6
$$13 - 3 = 10$$

$$13 - 6 = \boxed{7}$$

7
$$16 - 6 = 10$$

$$16 - 9 = 7$$

8
$$15 - \boxed{5} = 10$$

$$15 - 9 = 6$$

In problem 6, how did you use your first answer to find your second answer?

Answers will vary. Possible answer: 13 - 3 = 10. So, to find 13 - 6, I needed to subtract 3 more from 10, and 3 less than 10 is 7.

Solve problems 1-6.

1 Hailey buys 9 potatoes. 4 potatoes are white. The rest are red. How many red potatoes are there? Show your work.

Student work will vary.

Solution _____ potatoes are red.

Levi has 17 pet fish. 7 of the fish are goldfish. The rest are mollies. How many fish are mollies? Show your work.

Student work will vary.

Solution 10 fish are mollies.

Ada wants to read 12 books over the summer. 5 books are stories about cats. The rest are stories about horses. How many books are stories about horses? Show your work.

Student work will vary.

Solution 7 books are stories about horses.

There are 16 chairs at a table. 7 students sit down. The rest of the chairs are empty. How many chairs are empty? Show your work.

Student work will vary.

Solution _____ chairs are empty.

Solving Take-Apart Word Problems *continued*

Luis sees 14 dogs at the dog park. 6 of the dogs are small dogs. The rest of the dogs are big dogs. How many dogs are big? Show your work.

Student work will vary.

Solution ____8 dogs are big.

Sadie has 20 crayons. She finds 8 crayons in her desk. The rest of the crayons are in her crayon box. How many crayons are in Sadie's crayon box? Show your work.

Student work will vary.

Solution _____ crayons are in the crayon box.

7 Which strategy did you use to solve problem 6? Explain why.

Answers will vary.

Solving Comparison Word Problems

Teacher Packet

Solve problems 1-6. Show your work.

- 1 There are 4 fewer cats than dogs. There are 2 cats. How many dogs are there?
- 2 Trevor sees 8 red birds. He sees 5 more red birds than blue birds. How many blue birds does Trevor see?

____6 dogs

Trevor sees _____ blue birds.

- 3 Anna has 7 baskets and some flowers. She has 5 fewer baskets than flowers. How many flowers does Anna have?
- There are 14 coats and some hats. There are 6 more coats than hats. How many hats are there?

Anna has 12 flowers.

____8 hats

- 5 There are 9 apples. There are 6 fewer apples than oranges. How many oranges are there?
- Brynne has 13 books. She has 8 more books than games. How many games does Brynne have?

____15 oranges

Brynne has _____ games.

Solve problems 1-6. Show your work.

- 1 Jack has 9 flowers to plant. He plants 2 flowers before lunch. Then he plants 3 more after lunch. How many flowers does Jack have left to plant?
- There are 8 girls at the park. First, 5 girls go home. Then 6 more girls come to the park. How many girls are at the park now?

Jack has _____ flowers left to plant.

There are _____ girls at the park.

Bella paints 6 pictures on Monday and 8 pictures on Wednesday.
Then she paints 3 more pictures on Friday. How many pictures does Bella paint this week?

Ali puts 12 books in a box. She takes 4 books out of the box.
Then she puts 6 books in the box.
How many books are in the box now?

Bella paints _____17 ___ pictures this week.

There are _____14 ___ books in the box.

5 Lucas has 5 crayons. His sister gives him 6 more. Then he gives 4 to a friend. How many crayons does Lucas have now?

Miss Brady puts 15 pencils in her desk. Then she takes out 9 pencils. After school she puts 5 pencils back in her desk. How many pencils are in Miss Brady's desk now?

Lucas has ______ crayons.

There are ________ pencils in the desk.

Solve problems 1-6. Show your work.

1 Tony has 37 building blocks. Then he buys more blocks. Now he has 51 blocks. How many blocks does Tony buy?

2 There are some chairs in the art room. Mrs. Lopez brings in 16 more chairs. Now there are 42 chairs. How many chairs were in the room at the start?

Tony buys _____ blocks.

There were _____ chairs in the room at the start.

Jen has some buttons. She gets 23 more buttons from her mom. Now she has 65 buttons. How many buttons did Jen have to begin with?

4 Colby packs 31 boxes in one day. He packs 12 boxes in the morning and some boxes after lunch. How many boxes does Colby pack after lunch?

Jen had ______ buttons to begin with.

Colby packs ______ boxes after lunch.

Ayanna reads 26 pages of her book at school. Later she reads more pages at home. Now she has read 54 pages. How many pages does Ayanna read at home?

The camp has some tents.

Campers set up 42 more tents.

Now the camp has 60 tents.

How many tents did the camp have to begin with?

Ayanna reads _____ pages at home.

The camp had _____tents to begin with.

Find the sums and missing addends.

1
$$30 + 7 + 50 + 3 = 90$$

$$2 37 + 53 = 90$$

4
$$28 + 42 =$$
 70

7
$$40 + 5 + 40 + 5 = 90$$
 8 $45 + 45 = 90$

9
$$30 + 9 + 20 + 1 = 60$$

$$10$$
 39 $+ 21 = 60$

11
$$20 + 4 + 60 + 6 = 90$$
 12 $24 + 66 = 90$

13
$$40 + 3 + 30 + 7 = 80$$
 14 $43 + 37 = 80$

14
$$\frac{43}{}$$
 + 37 = 80

15 How does the information in problem 9 help you solve problem 10?

Answers may vary. Sample answer: I know the sums of problems 9 and 10 are 60. problem 10 has the addend 21 as does problem 9 (20 \pm 1), so I know that by adding the first two addends of Problem 9, I will get the missing addend in problem 10.

Subtracting by Adding Up

Teacher Packet

Subtract.

Possible solutions:

1
$$50 - 29 = ?$$

$$29 + 20 = 49$$
 $49 + 1 = 50$
 $20 + 1 = 21$

$$50 - 29 = 21$$

$$2 71 - 45 = ?$$

$$70 + 1 = 71$$

$$5 + 20 + 1 = 26$$

$$71 - 45 = 26$$

$$3 80 - 41 = ?$$

$$30 + 9 = 39$$

$$80 - 41 = 39$$

$$4 63 - 28 = ?$$

$$58 + 2 = 60$$

$$60 + 3 = 63$$

$$63 - 28 = 35$$

5
$$43 - 28 = ?$$

$$28 + 2 = 30$$

$$30 + 10 = 40$$

$$40 + 3 = 43$$

$$2 + 10 + 3 = 15$$

$$43 - 28 = 15$$

$$695 - 65 = ?$$

$$65 + 30 = 95$$

$$95 - 65 = 30$$

Subtracting by Adding Up *continued*

Teacher Packet

$$7 65 - 39 = ?$$

$$8 47 - 15 = ?$$

9
$$75 - 28 = ?$$

65 - 39 = 26

10
$$54 - 12 = ?$$

47 - 15 = 32

$$75 - 28 = 47$$
 $54 - 12 = 42$

13 How did you decide what to add first? Then how did you get the answer?

Answers will vary. Possible answer: I either added enough to get up to the next tens number or I added a number of tens to the first number. Then I kept adding more until I reached the number I was subtracting from. I combined all the parts I added to get the difference.

Subtracting by Regrouping

Circle all the problems where you can regroup a ten to help subtract. Then solve the circled problems.

$$\begin{array}{c} 4 \\ -39 \\ \hline 24 \end{array}$$

17 How did you know which problems to circle?

Answers will vary.

Possible answer: I look at the ones place. If the digit in the ones place in the top number is less than the digit in the ones place in the bottom number, I need to regroup a ten.

18 Check one of your answers by solving it using a different strategy. Show your work.

Answers will vary.

Solve.

1
$$35 + \underline{10} = 45$$

 $35 + \underline{20} = 55$
 $35 + 25 = 60$

$$2 24 + \underline{10} = 34$$
 $24 + \underline{40} = 64$
 $24 + \underline{44} = 68$

3
$$42 + \underline{\hspace{1cm}} = 52$$

 $42 + \underline{\hspace{1cm}} = 82$
 $42 + \underline{\hspace{1cm}} = 87$

4
$$51 + \underline{10} = 61$$

 $51 + \underline{20} = 71$
 $51 + \underline{25} = 76$

5
$$26 + \underline{10} = 36$$

 $26 + \underline{40} = 66$
 $26 + \underline{43} = 69$

$$39 + \underline{ 1} = 40$$
 $39 + \underline{ 31} = 70$
 $39 + \underline{ 36} = 75$

8
$$27 + \underline{} = 30$$

 $27 + \underline{} = 60$
 $27 + \underline{} = 65$

9
$$44 + _{0} = 54$$

 $44 + _{0} = 64$
 $44 + _{0} = 67$

10
$$69 + \underline{} = 70$$
 $69 + \underline{} = 90$
 $69 + \underline{} = 93$

$$48 + 37 = 85$$

$$34 + 33 = 67$$

15
$$62 + 23 = 85$$

$$53 + 24 = 77$$

$$68 + 31 = 99$$

Explain how the strategy to solve problem 5 is different from the strategy used to solve problem 6.

Answers may vary. Possible answer: To solve problem 5, I first added tens then added on the ones. To solve problem 6, I first added ones to the nearest ten then added tens.

18 Explain the strategy you used to solve the first part of problem 14.

Answers may vary. Possible answer: First I added 3 to 57 to get to the nearest ten, 60. Then I added 20 to 60 which equals 80. Finally, I added 3 to get to 83. So 3 + 20 + 3 = 26.

The answers are mixed up at the bottom of the page. Cross out the answers as you complete the problems.

1
$$300 + 50 + 1 = ____351$$

3
$$400 + 20 + 6 =$$
 426

$$400+60+2=$$
 462

5 hundreds + 1 ten + 3 ones =
$$\frac{513}{}$$

3 hundreds
$$+$$
 7 tens $+$ 5 ones $=$ 375

8
$$500 + 20 + 6 = _____$$

9
$$200 + 8 =$$
 208

11
$$600 + 70 + 1 =$$
 671

13
$$400 + 70 + 6 =$$
 476

15 3 hundreds + 2 tens + 3 ones =
$$\frac{323}{}$$

Answers:

Writing Three-Digit Numbers

Teacher Packet

Write the number using only digits.

Write the number using only digits.

Write the number as a sum of hundreds, tens, and ones. Then write the number using words.

five hundred twenty-two

four hundred thirty-five

two hundred eighteen

three hundred ten

17 Explain how problem 8 is the same and different from problem 12.

Answers will vary. Possible answer: Both 504 and 540 have 5 hundreds, but 504 has 0 tens and 4 ones and 540 has 4 tens and 0 ones.

Ways to Compare Three-Digit Numbers

Compare the numbers in each problem two different ways.

1 Compare 250 and 200.

200	<	250	and
250	>	200	

3 Compare 346 and 325.

325	_<_	346	$_$ and
346	_>_	325	

5 Compare 424 and 453.

7 Compare 637 and 682.

9 Compare 531 and 513.

11 Compare 468 and 486.

2 Compare 170 and 180.

4 Compare 235 and 261.

6 Compare 833 and 824.

8 Compare 362 and 326.

10 Compare 714 and 741.

12 Compare 967 and 959.

13 What strategies did you use to compare the numbers?

Answers will vary.

Adding and Regrouping Ones

The answers are mixed up at the bottom of the page. Cross out the answers as you complete the problems.

$$\begin{array}{r}
 10 & 225 \\
 + 224 \\
 \hline
 449
 \end{array}$$

Answers:

Look at the hundreds digits in each problem. Circle those that will have a sum greater than 500. Then find the exact sums of only the problems you circled.

How do you know that 361 + 283 is greater than 500 without finding the sum?

Answers will vary. Possible answer: I know the sum will be greater than 500 because I can see that three hundreds plus two hundreds is already five hundreds. The sum of the tens and ones will make the total sum greater than 500.

Circle all the problems where you must regroup a ten to subtract the ones. Then find the differences of only the problems you circled.

How can you tell by looking at the problem if you need to regroup a ten to subtract the ones?

Answers will vary. Possible answer: When I look at the ones place, if the ones digit in the top number is less than the ones digit in the bottom number, then I will need to regroup.

Regrouping Hundreds to Tens

The answers are mixed up at the bottom of the page. Cross out the answers as you complete the problems.

$$\begin{array}{r}
 927 \\
 -563 \\
 \hline
 364
\end{array}$$

$$\begin{array}{r}
 347 \\
 -154 \\
 \hline
 193
\end{array}$$

Answers:

Find the sum. Show your work.

$$\begin{array}{r}
 29 + 34 + 21 + 36 \\
 \hline
 50 + 70 \\
 \hline
 120
\end{array}$$

170

$$34 + 21 + 36$$
 $50 + 70$
 160

Explain how you found the answer to problem 8. Answers will vary. Possible answer: I broke each number into tens and ones. Then I added the ones: 3 + 4 + 3 + 4 = 14. Next, I added the tens: 50 + 70 + 10 + 40 = 170. **Finally, I added 170 + 14 to get 184.**

160

Measuring in Inches and Centimeters

1 Use a ruler to measure the length of the piece of tape in inches.

What is the length of the tape? _____ inches

2 Use a ruler to measure the length of the pencil in inches.




What is the length of the pencil? _____ inches

3 Use a ruler to measure the length of the shoe in centimeters.



What is the length of the shoe? _____6 centimeters

4 Use a ruler to measure the length of the fish in centimeters.



What is the length of the fish? ____8 centimeters

Use a ruler to measure the length of the string in both inches and centimeters.

What is the length of the string in inches? _____ inches
What is the length of the string in centimeters? _____ 5___ centimeters

Use a ruler to measure the length of the rectangle in both inches and centimeters.

What is the length of the rectangle in inches? _____ inches

What is the length of the rectangle in centimeters? _____ to entimeters

For problem 6, did you write different numbers for the length in inches and the length in centimeters? Explain.

Yes. Answers will vary. Possible answer: The length of the rectangle is 4 inches and 10 centimeters long. Centimeters are smaller units than inches, so when you measure something in inches and centimeters, there are more centimeters than inches.

Measuring in Inches and Feet

1 Circle the objects that are easier to measure with an inch ruler.


Underline the objects that are easier to measure with a yardstick.



2 Circle the objects that are easier to measure with an inch ruler. Underline the objects that are easier to measure with a yardstick.




3 What is the length of the rectangle to the nearest inch?



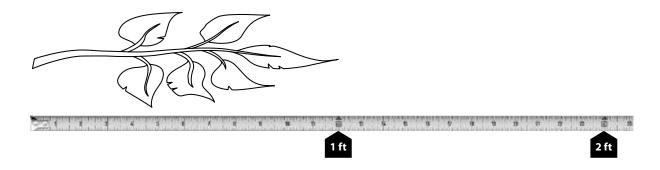
The rectangle is about _____ inches long.

4 What is the length of the baseball bat to the nearest foot?



The baseball bat is about _____ feet long.

5 What is the length of the branch to the nearest foot?



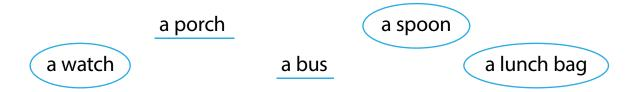
The branch is about _____ foot long.

Measuring in Centimeters and Meters

1 Circle the objects that are easier to measure with a centimeter ruler. Underline the objects that are easier to measure with a meter stick.



2 Circle the objects that are easier to measure with a centimeter ruler. Underline the objects that are easier to measure with a meter stick.



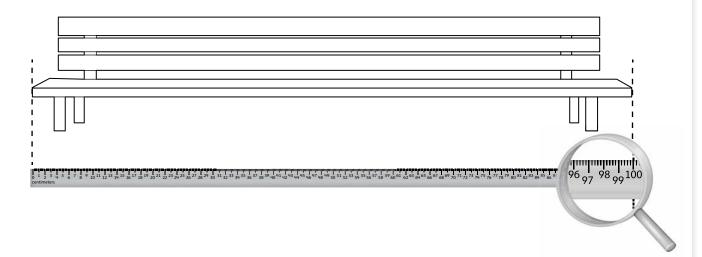
3 What is the length of the tape to the nearest centimeter?



The tape is about ______ centimeters long.

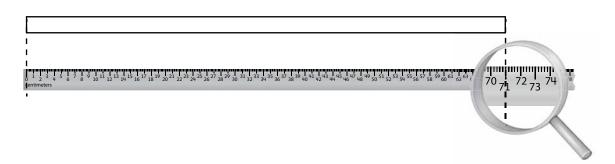
Measuring in Centimeters and Meters continued

4 What is the length of the bench to the nearest meter?



The bench is about _____ meter long.

5 What is the length of the rectangle to the nearest centimeter?



The rectangle is about ______ centimeters long.